

3.2mmx1.6mm SMD CHIP LED LAMP

Green

PRELIMINARY SPEC



ATTENTION OBSERVE PRECAUTIONS FOR HANDLING **ELECTROSTATIC** DISCHARGE SENSITIVE **DEVICES**

Part Number: APT3216ZGC-3.5VFU

Features

- 3.2mmx1.6mm SMT LED, 0.75mm THICKNESS.
- LOW POWER CONSUMPTION.
- WIDE VIEWING ANGLE.
- IDEAL FOR BACKLIGHT AND INDICATOR.
- VARIOUS COLORS AND LENS TYPES AVAILABLE.
- PACKAGE: 2000PCS/REEL.
- MOISTURE SENSITIVITY LEVEL: LEVEL 3.
- RoHS COMPLIANT.

Description

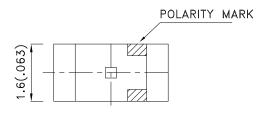
The Green source color devices are made with AllnGaN on Sapphire Light Emitting Diode.

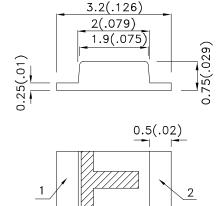
Static electricity and surge damage the LEDS.

It is recommended to use a wrist band or anti-electrostatic glove when handling the LEDs.

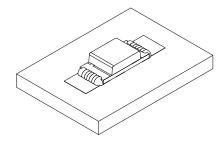
All devices, equipment and machinery must be electrically grounded.

Package Dimensions









- 1. All dimensions are in millimeters (inches).
- 2. Tolerance is $\pm 0.2 (0.008")$ unless otherwise noted.
- 3. Specifications are subject to change without notice.4. The device has a single mounting surface. The device must be mounted according to the specifications.





SPEC NO: DSAI5496 **REV NO: V.1 DATE: JUL/15/2008** PAGE: 1 OF 5 APPROVED: WYNEC **CHECKED: Allen Liu** DRAWN: S.P.Chen ERP: 1203008288

Selection Guide

Part No.	Dice	Lens Type	lv (mcd) [2] @ 20mA		Viewing Angle [1]
		2.	Min.	Тур.	201/2
APT3216ZGC-3.5VFU	Green (AllnGaN)	WATER CLEAR	110	300	120°

- 1. 01/2 is the angle from optical centerline where the luminous intensity is 1/2 the optical centerline value. 2. Luminous intensity/ luminous Flux: +/-15%.

Electrical / Optical Characteristics at TA=25°C

	<u> </u>					
Symbol	Parameter	Device	Тур.	Max.	Units	Test Conditions
λpeak	Peak Wavelength	Green	515		nm	IF=20mA
λD [1]	Dominant Wavelength	Green	525		nm	IF=20mA
Δλ1/2	Spectral Line Half-width	Green	30		nm	IF=20mA
С	Capacitance	Green	45		pF	VF=0V;f=1MHz
VF [2]	Forward Voltage	Green	3.2	3.5	V	IF=20mA
lr	Reverse Current	Green		10	uA	V _R =5V

Notes:

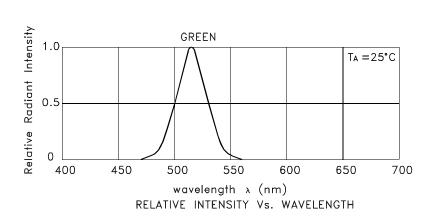
- 1.Wavelength: +/-1nm. 2. Forward Voltage: +/-0.1V.

Absolute Maximum Ratings at TA=25°C

Parameter	Green	Units	
raiailletei	Green	Onits	
Power dissipation	87.5	mW	
DC Forward Current	25	mA	
Peak Forward Current [1]	150	mA	
Reverse Voltage	5	V	
Operating Temperature	-40°C To +85°C		
Storage Temperature	-40°C To +85°C		

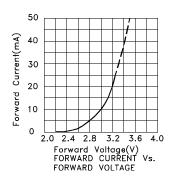
1. 1/10 Duty Cycle, 0.1ms Pulse Width.

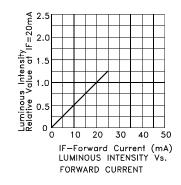
SPEC NO: DSAI5496 **REV NO: V.1** DATE: JUL/15/2008 PAGE: 2 OF 5 APPROVED: WYNEC **CHECKED: Allen Liu** DRAWN: S.P.Chen ERP: 1203008288

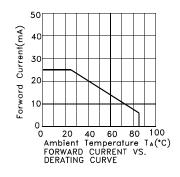


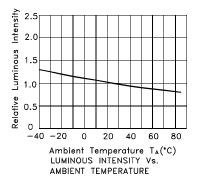
Green

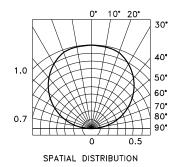
APT3216ZGC-3.5VFU









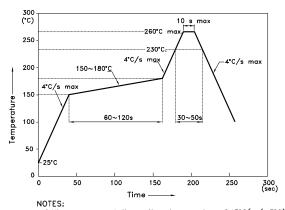


SPEC NO: DSAI5496 APPROVED: WYNEC REV NO: V.1 CHECKED: Allen Liu DATE: JUL/15/2008 DRAWN: S.P.Chen PAGE: 3 OF 5

ERP: 1203008288

APT3216ZGC-3.5VFU

Reflow Soldering Profile For Lead-free SMT Process.



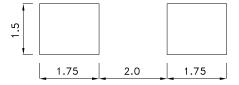
- NOTES:

 1.We recommend the reflow temperature 245°C(+/-5°C). The maximum soldering temperature should be limited to 260°C.

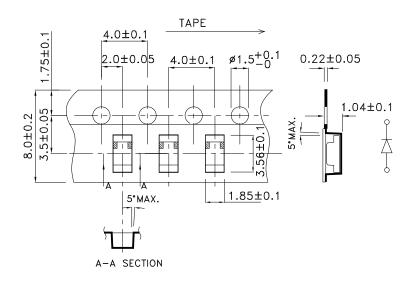
 2.Don't cause stress to the epoxy resin while it is exposed to high temperature.

 3.Number of reflow process shall be 2 times or less.

Recommended Soldering Pattern (Units: mm; Tolerance: ± 0.1)

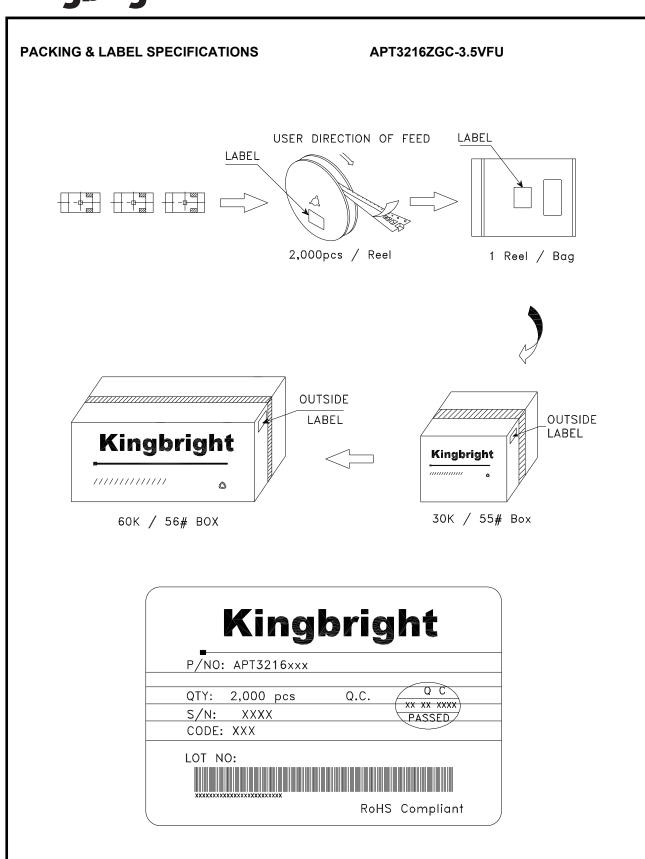


Tape Specifications (Units: mm)



SPEC NO: DSAI5496 APPROVED: WYNEC **REV NO: V.1 CHECKED: Allen Liu** DATE: JUL/15/2008 DRAWN: S.P.Chen

PAGE: 4 OF 5 ERP: 1203008288



SPEC NO: DSAI5496 APPROVED: WYNEC REV NO: V.1 CHECKED: Allen Liu DATE: JUL/15/2008 DRAWN: S.P.Chen PAGE: 5 OF 5 ERP: 1203008288